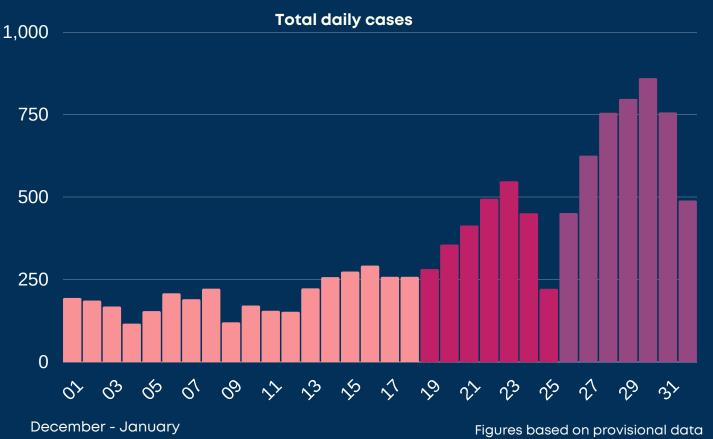
Newcastle COVID cases

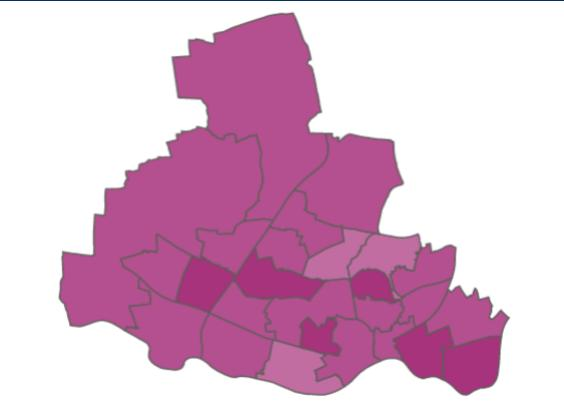


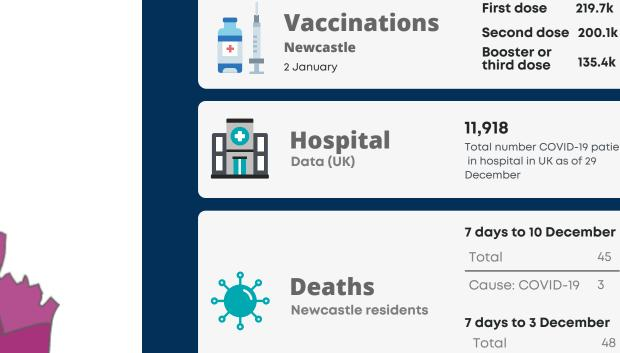
New cases in last 7 days 4719 New cases in previous 7 days 2747 Case rate per 100,000 population 1558 Newcastle LA7 1665 **North East** 1746 1638 England \*arrows show whether figure is up, down or the same as the previous

Tuesday 4 January 2022

7 days. Figures are accurate at time of publishing and based on national Public Health England data.

## Case rate by ward





Total number COVID-19 patients in hospital in UK as of 29 December

219.7k

135.4k

## 7 days to 10 December

Total	45
Cause: COVID-19	3

7 days to 3 December		
Total	48	
Cause: COVID-19	1	



## **Map indicator**

Adjusted 14-day rate per 100k population to 29 December 2021

300.01-450

450.01-600

600.01-750