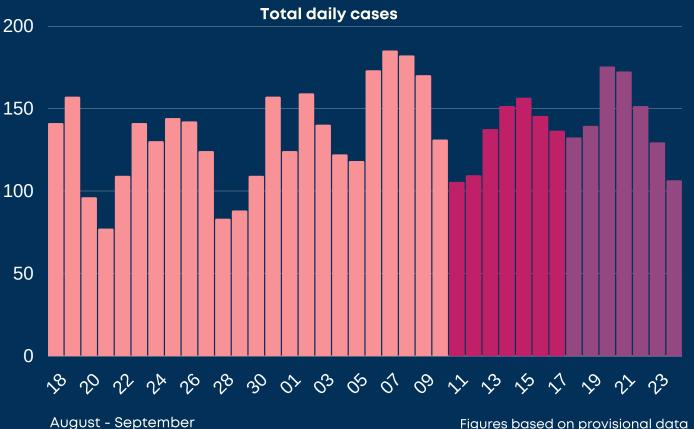
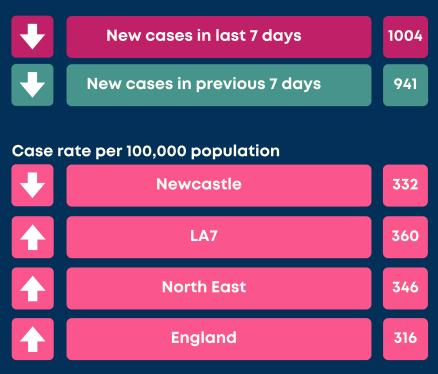


Newcastle COVID cases

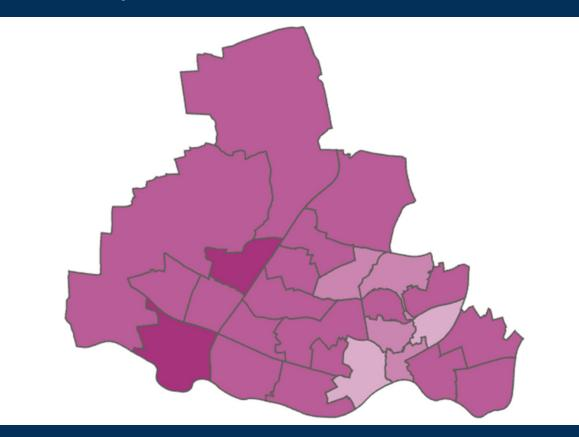


Monday 27 September 2021



*arrows show whether figure is up, down or the same as the previous 7 days. Figures are accurate at time of publishing and based on national Public Health England data.

Case rate by ward



		 4
Ma	nin	ator

Adjusted 14-day rate per 100k population to 24 September 2021

50.01 - 100

100.01 - 150

150.01 - 300

300.01-450







Deaths Newcastle residents

7 days to 03 September Total 34 Cause: COVID-19 2

