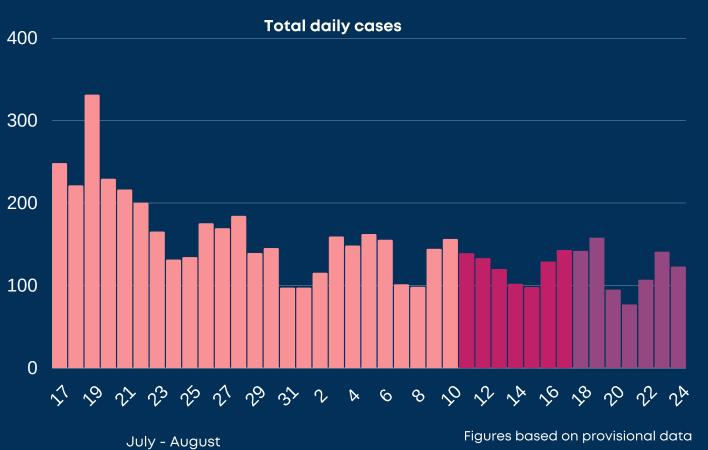


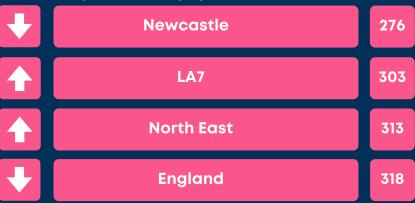
Newcastle COVID cases



Friday 27 August 2021

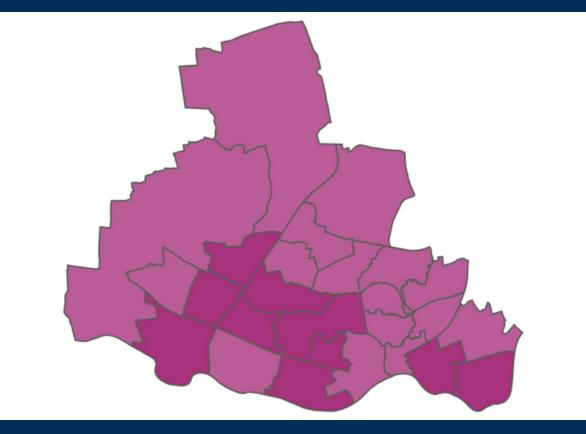


Case rate per 100,000 population



*arrows show whether figure is up, down or the same as the previous 7 days. Figures are accurate at time of publishing and based on national Public Health England data.

Case rate by ward



Map indicator

Adjusted 14-day rate per 100k population to 24 August 2021

150.01 - 300





Deaths Newcastle residents

7 days to 06 August	
Total	47
Cause: COVID-19	3

Cause: COVID-19 3

40

Total



300.01 - 450