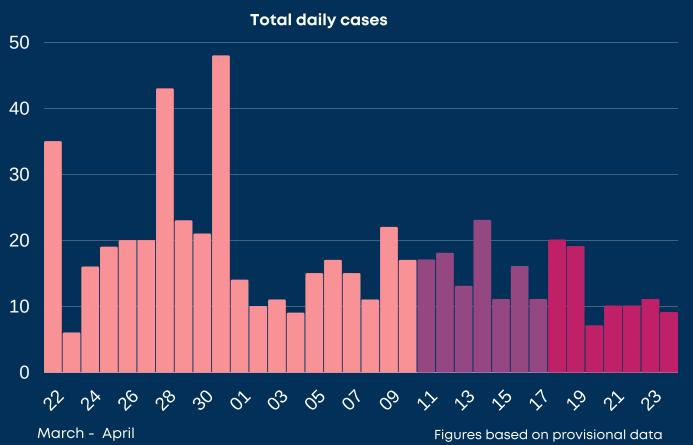


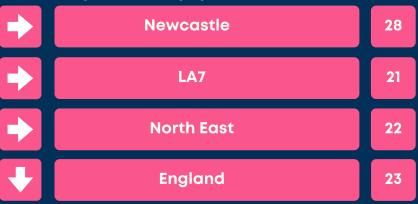
Newcastle COVID cases



Tuesday 27 April 2021

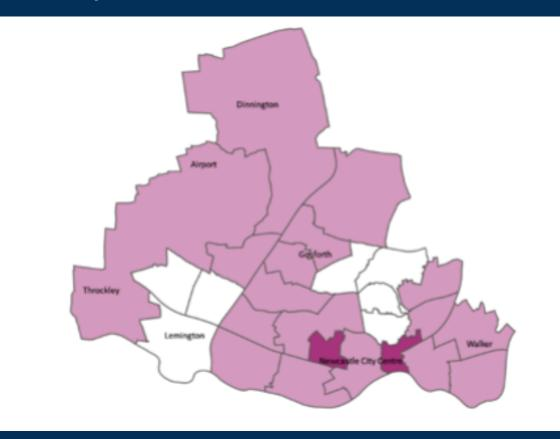


Case rate per 100,000 population



*arrows show whether figure is up, down or the same as the previous 7 days. Figures are accurate at time of publishing and based on national Public Health England data.

Case rate by ward



Map indicator

Adjusted 14-day rate per 100k population to 24 April 2021 Data suppressed due to low numbers



First dose 4.48m Second dose 1.75m

1,781 Total number COVID-19 patients in hospital in UK as of 22 April.



Deaths Newcastle residents

7 days to 09 Apr	
Total	39
Cause: COVID-19	1

7 days to 02 Apr	
Total	31
Cause: COVID-19	0



50.01 -100

5.01-50