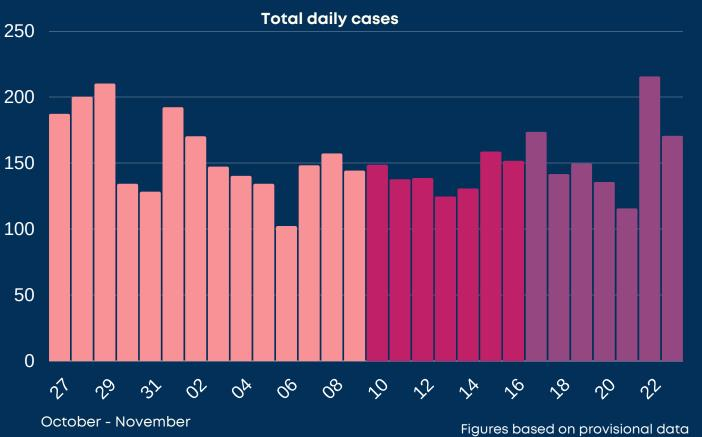


Newcastle COVID cases

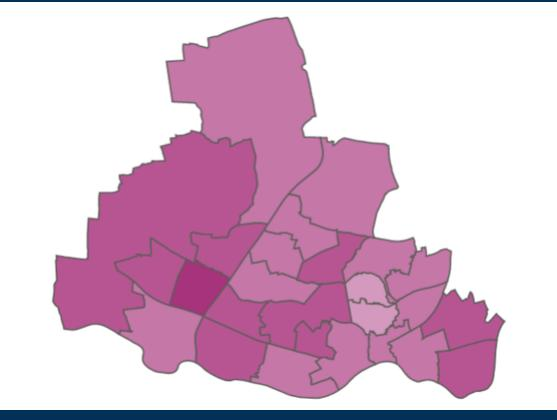


Friday 26 November 2021



\*arrows show whether figure is up, down or the same as the previous 7 days. Figures are accurate at time of publishing and based on national Public Health England data.

## Case rate by ward

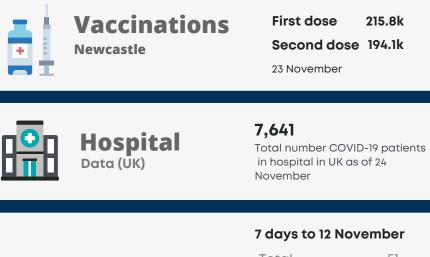




Adjusted 14-day rate per 100k population to 22 November 2021

100.01 - 150

300.01-450





Deaths Newcastle residents Total 51

Cause: COVID-19 5
-------------------

7 days to 5 November Total 35 Cause: COVID-19 2



150.01 - 300

450.01 - 600