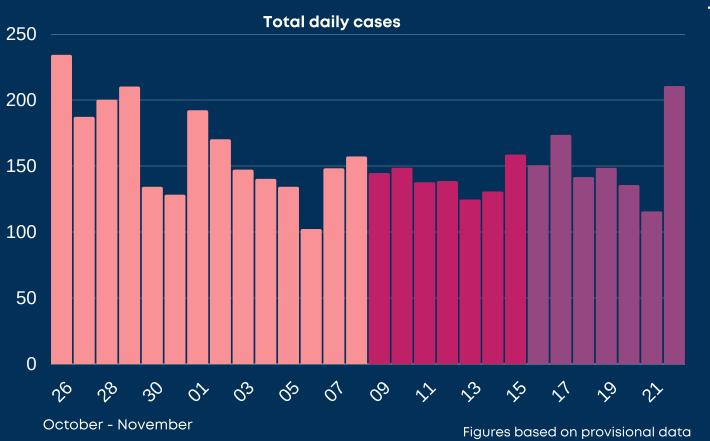


Newcastle COVID cases



Thursday 25 November 2021



*arrows show whether figure is up, down or the same as the previous 7 days. Figures are accurate at time of publishing and based on national Public Health England data.

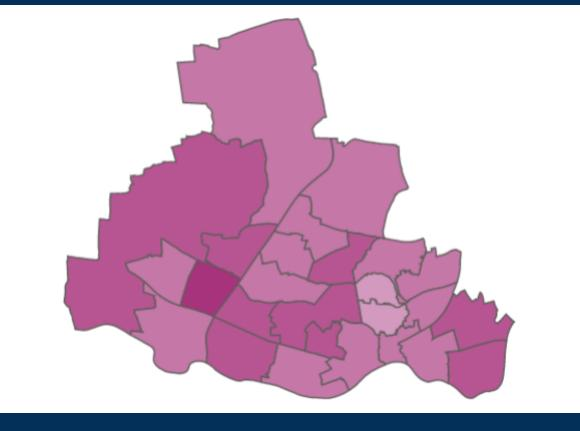
First dose

23 November

Second dose 193.9k

215.6k

Case rate by ward



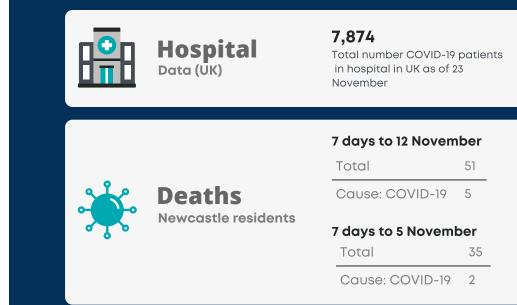
Map indicator

Adjusted 14-day rate per 100k population to 22 November 2021

100.01 - 150

300.01-450

450.01 - 600



Vaccinations

Newcastle

