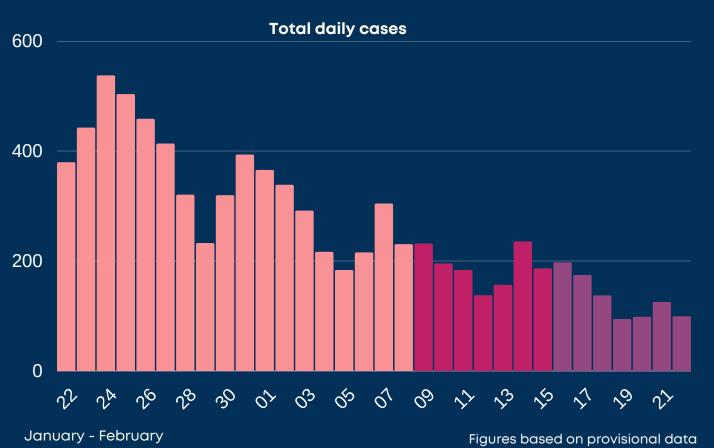


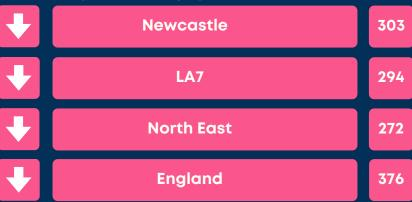
Newcastle COVID cases



Friday 25 February 2022

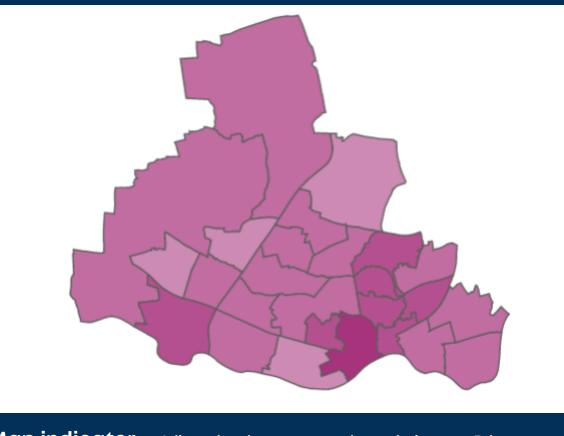


Case rate per 100,000 population



*arrows show whether figure is up, down or the same as the previous day. Figures are accurate at time of publishing and based on national Public Health England data.

Case rate by ward





Adjusted 14-day rate per 100k population to 22 February 2022

150.01-300

450.01-600

Vaccinations Newcastle 23 February First dose222.9kSecond dose205.8kBooster or
third dose152.9k



23 February

11,043

Total number COVID-19 patients in hospital in UK as of 23 February



Deaths Newcastle residents

7 days to 11 February

Total51Cause: COVID-198

7 days to 4 February	
Total	53
Cause: COVID-19	7



300.01-450 600.01-750