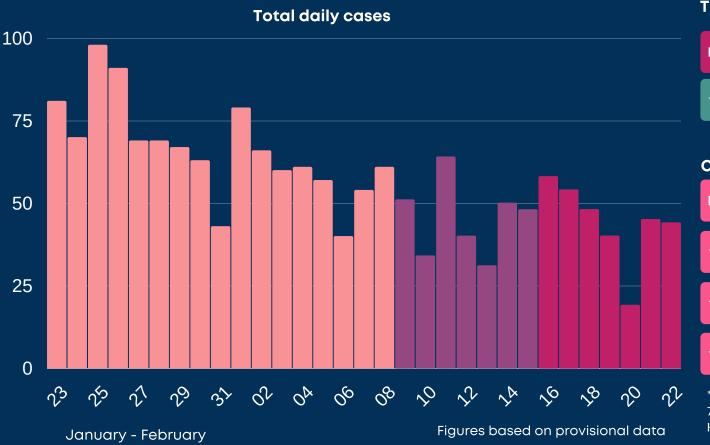


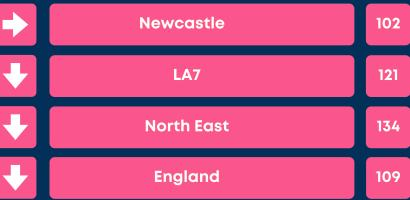
Newcastle COVID cases



Thursday 25 February 2021

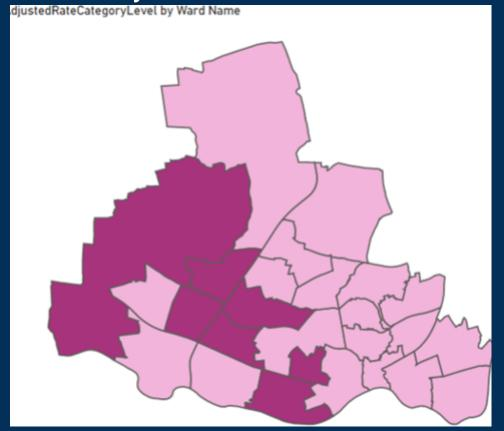


Case rate per 100,000 population



*arrows show whether figure is up, down or the same as the previous 7 days. Figures are accurate at time of publishing and based on national Public Health England data.

Case rate by ward



Map indicator 0-150 150-300

Adjusted 14-day rate per 100k population to 20 February 2021



16,803

Total number COVID-19 patients in hospital in UK as of 22 Feb

2.40m



Deaths Newcastle residents

Hospital

Data (ŪK)

7 days to 12 Feb

Total	65
Cause: COVID-19	14

7 days to 05 Feb	
Total	59
Cause: COVID-19	14

