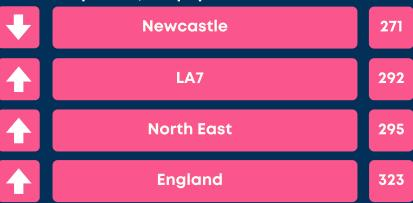


Tuesday 24 August 2021

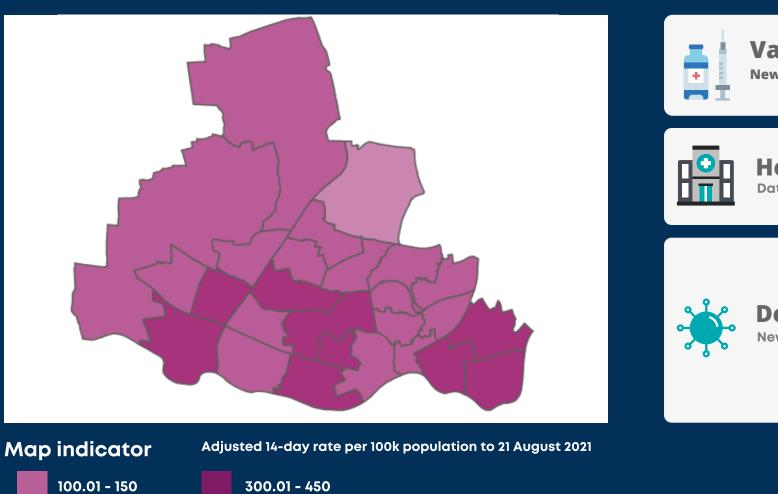


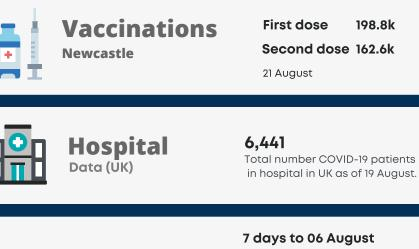
Case rate per 100,000 population



*arrows show whether figure is up, down or the same as the previous 7 days. Figures are accurate at time of publishing and based on national Public Health England data.

Case rate by ward





Deaths Newcastle residents

7 days to 30 July	
Total	49
Cause: COVID-19	3

Cause: COVID-19 3

47

Total



150.01 - 300