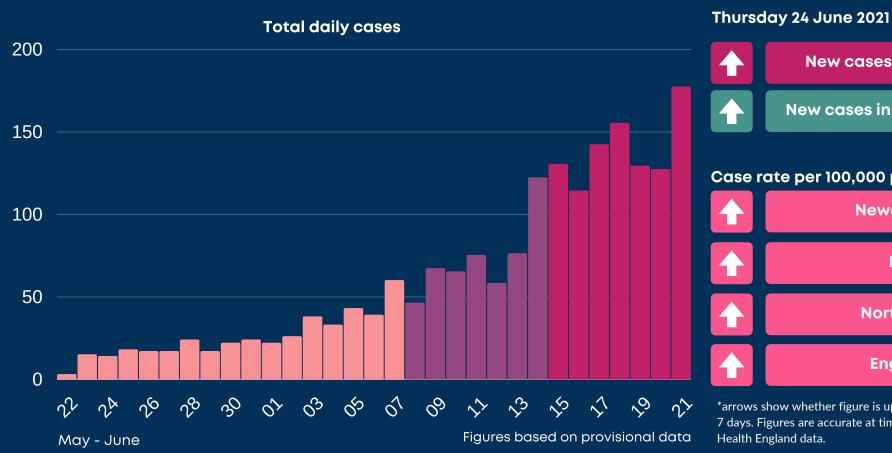
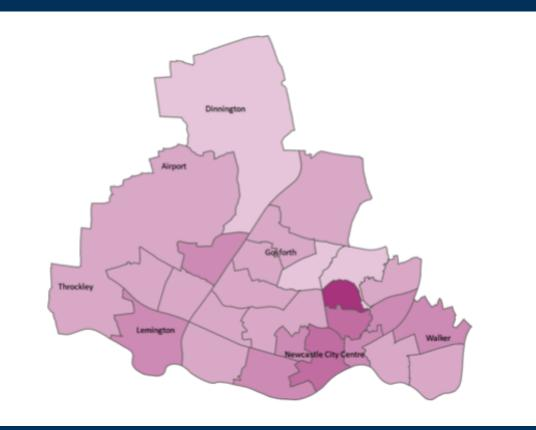
Newcastle COVID cases





\*arrows show whether figure is up, down or the same as the previous 7 days. Figures are accurate at time of publishing and based on national Public Health England data.

## Case rate by ward



Map indicator

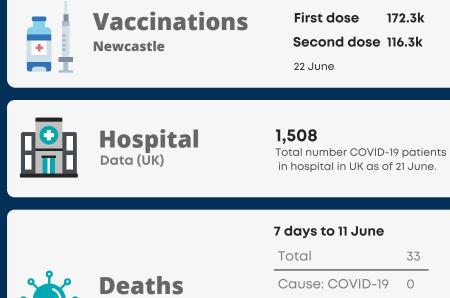
50.01 - 100

Adjusted 14-day rate per 100k population to 21 June 2021

Data suppressed due to low numbers

300.01 - 450 100.01 - 150 150.01 - 300

600.01 - 750



Newcastle residents

7 days to 04 June	
Total	37
Cause: COVID-19	0

