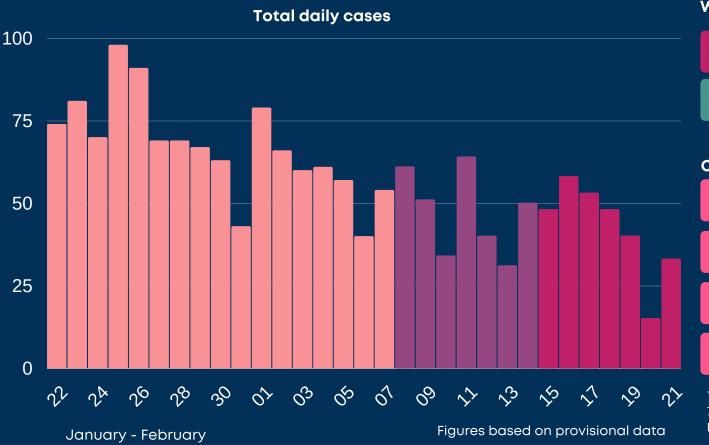


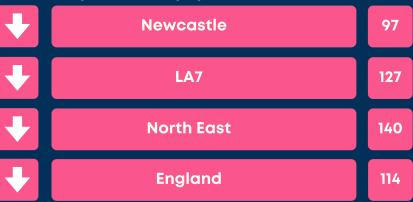
Newcastle COVID cases



Wednesday 24 February 2021



Case rate per 100,000 population



*arrows show whether figure is up, down or the same as the previous 7 days. Figures are accurate at time of publishing and based on national Public Health England data.

Case rate by ward

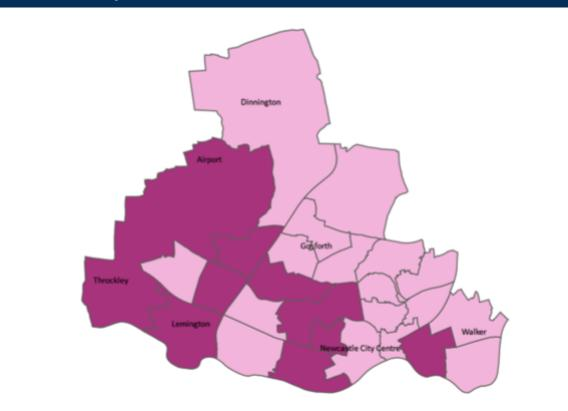


 Image: Non-state

 Image: Non-state

Vaccinations North East and Yorks total Firs 22 February

First dose 2.36m



16,797

Total number COVID-19 patients in hospital in UK as of 21 Feb



Deaths Newcastle residents

7 days to 12 Feb

Total 65 Cause: COVID-19 14

7 days to 05 Feb	
Total	59
Cause: COVID-19	14

Map indicator 0-150 150-300

Adjusted 14-day rate per 100k population to 19 February 2021

