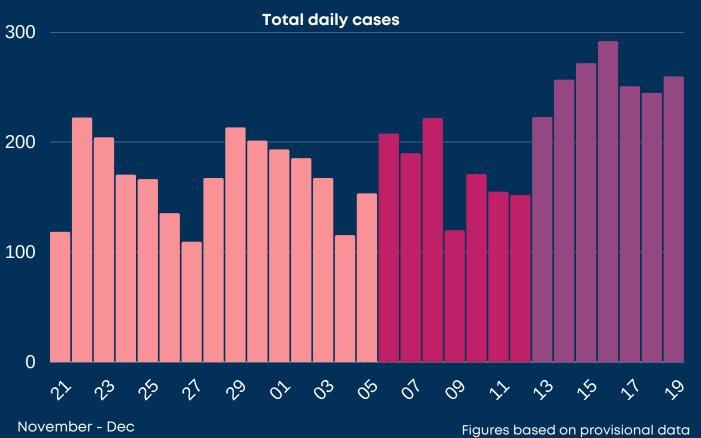


Newcastle COVID cases

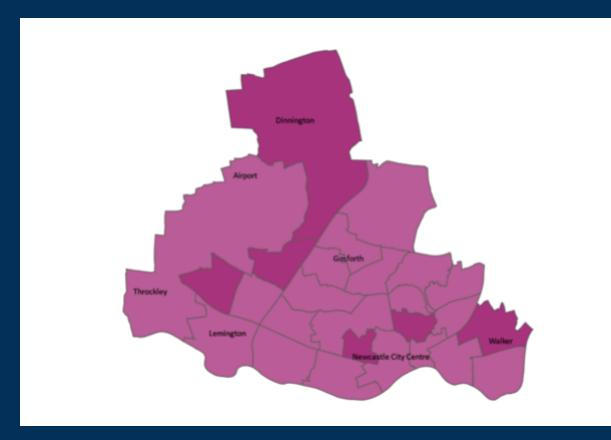


Wednesday 22 December 2021

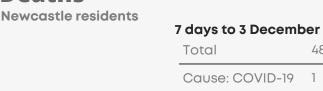


\*arrows show whether figure is up, down or the same as the previous 7 days. Figures are accurate at time of publishing and based on national Public Health England data.

## Case rate by ward



First dose 218.6k Vaccinations Second dose 198.3k Newcastle **Booster or** 114.9k third dose 20 December 7,801 Hospital Total number COVID-19 patients Data (ŪK) in hospital in UK as of 20 December 7 days to 10 December Total 45 Cause: COVID-19 3 Deaths



Newcastle

48

**Map indicator** Adjusted 14-day rate per 100k population to 18 December 2021

150.01 - 300

300.01-450