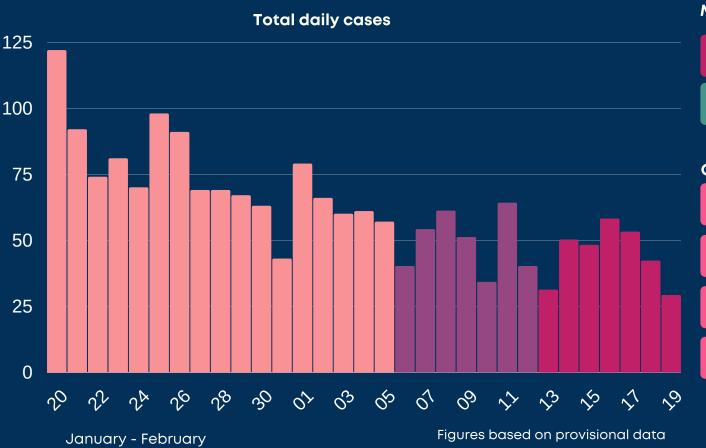


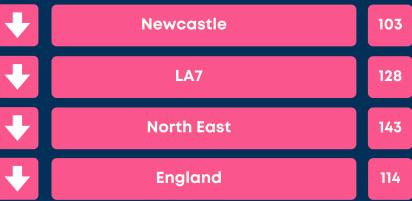
Newcastle COVID cases



Monday 22 February 2021

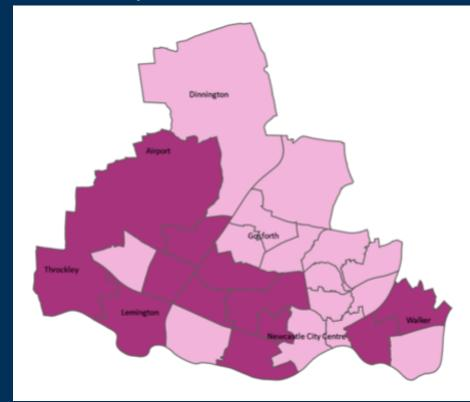


Case rate per 100,000 population



*arrows show whether figure is up, down or the same as the previous 7 days. Figures are accurate at time of publishing and based on national Public Health England data.

Case rate by ward



 Hospital Data (UK)
 18,462

 Total number COVID-19 patients in hospital in UK as of 18th Feb

 Total number COVID-19 patients in hospital in UK as of 18th Feb

 Total number COVID-19 patients in hospital in UK as of 18th Feb

 Total number COVID-19 patients in hospital in UK as of 18th Feb

 Total number COVID-19 patients in hospital in UK as of 18th Feb

 Total number COVID-19 patients in hospital in UK as of 18th Feb

 Total number COVID-19 patients in hospital in UK as of 18th Feb

 Total number COVID-19 patients in hospital in UK as of 18th Feb

 Total number COVID-19 patients in hospital in UK as of 18th Feb

 Total number COVID-19 patients in hospital in UK as of 18th Feb

Vaccinations

20 February

North East and Yorks total



Cause: COVID-19	14	
7 days to 29 Jan		
Total	64	
Cause: COVID-19	24	

First dose

2.33m

Map indicator 0-150 150-300

Adjusted 14-day rate per 100k population to 18 February 2021

