


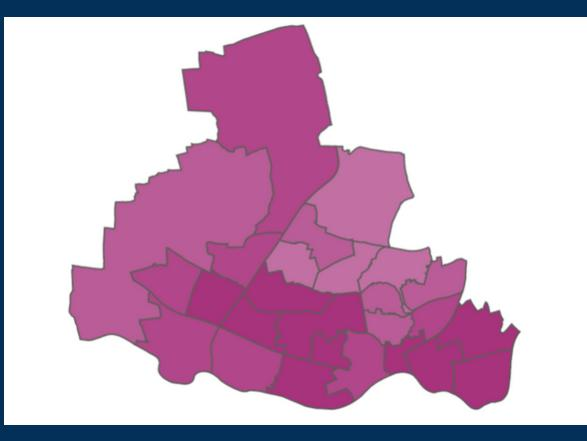
Thursday 20 January 2022





*arrows show whether figure is up, down or the same as the previous day. Figures are accurate at time of publishing and based on national Public Health England data.

Case rate by ward





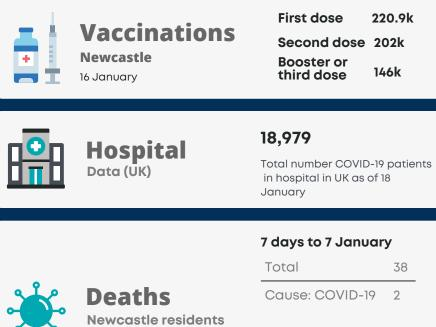
Adjusted 14-day rate per 100k population to 16 January 2022

600.01-750

900.01-1050

1050.01-1200

Figures based on provisional data



7 days to 31 December	
Total	55
Cause: COVID-19	1



750.01-900