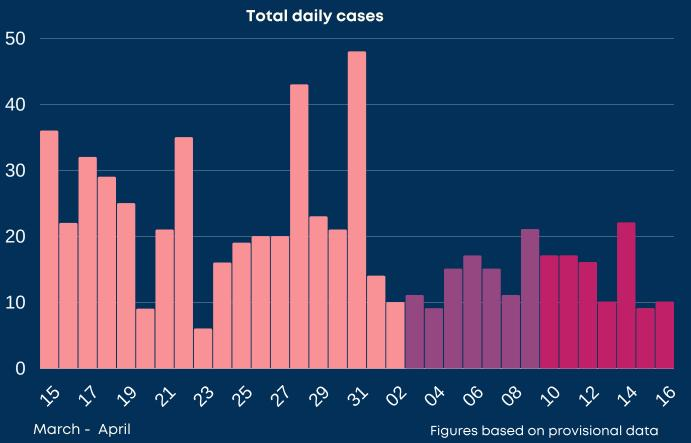


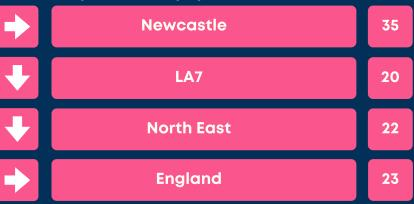
Newcastle COVID cases



Monday 19 April 2021

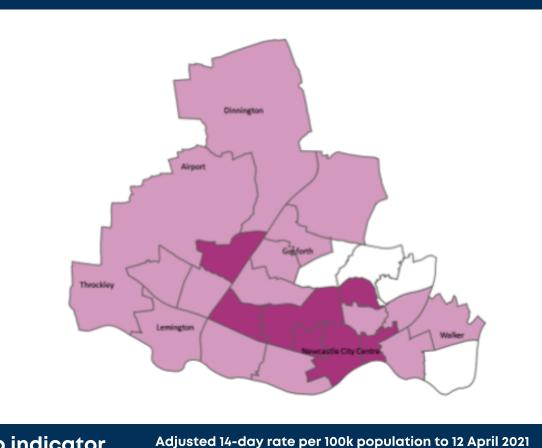


Case rate per 100,000 population



*arrows show whether figure is up, down or the same as the previous 7 days. Figures are accurate at time of publishing and based on national Public Health England data.

Case rate by ward



Map indicator

Data suppressed due to low numbers



Deaths

2,186

Total number COVID-19 patients in hospital in UK as of 15 April.

Second dose 1.38m

4.36m



Newcastle residents

First dose

Total	31
Cause: COVID-19	0

CU036. COVID-14	0
7 days to 26 Mar	
Total	35
Cause: COVID-19	3



5.01-50

50.01 -100