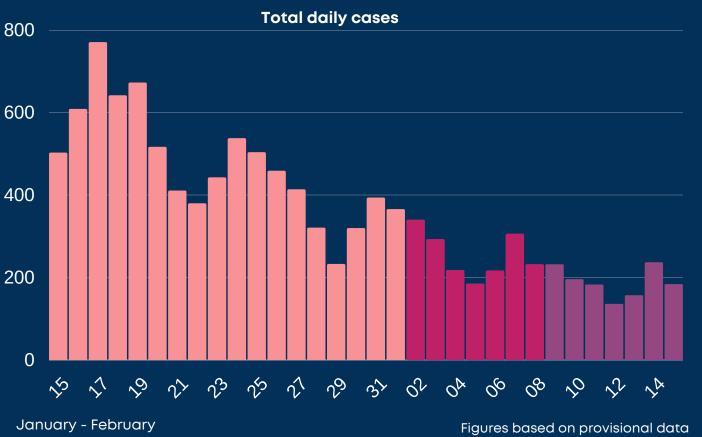


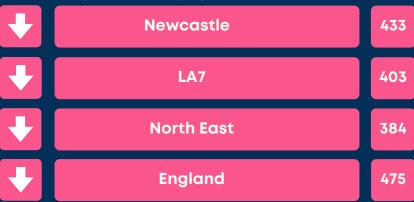
Newcastle COVID cases



Friday 18 February 2022



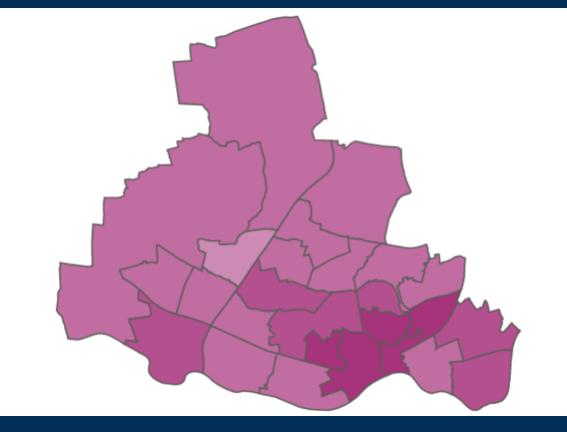
Case rate per 100,000 population



*arrows show whether figure is up, down or the same as the previous day. Figures are accurate at time of publishing and based on national Public Health England data.

January - February

Case rate by ward





Adjusted 14-day rate per 100k population to 14 February 2022

150.01-300 450.01-600 300.01-450 600.01-750

First dose 222.7k Vaccinations Second dose 205.2k Newcastle **Booster or** 151.8k 16 February third dose 11,721 Hospital Total number COVID-19 patients Data (ŪK) in hospital in UK as of 16 February 7 days to 4 February Total 53 Deaths Cause: COVID-19 7 Newcastle residents 7 days to 28 January Total 48 Cause: COVID-19 8

