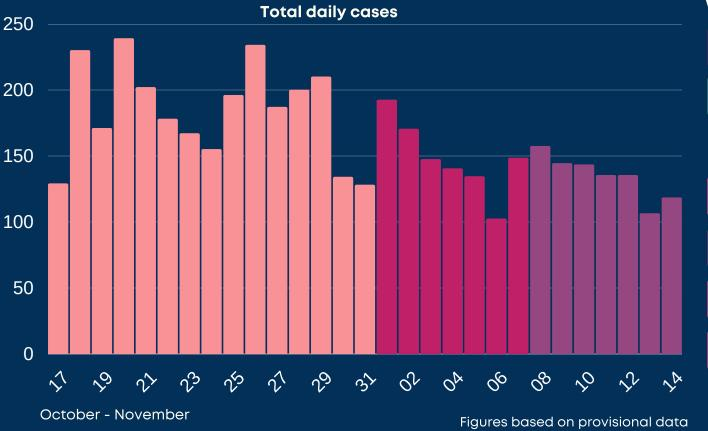
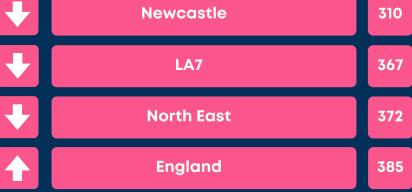


Newcastle COVID cases



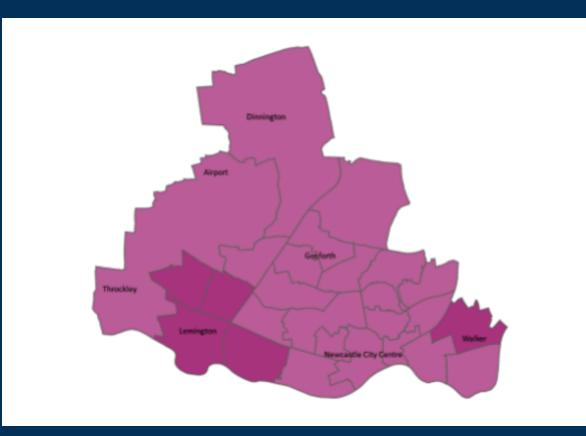
Wednesday 17 November 2021





7 days. Figures are accurate at time of publishing and based on national Public

Case rate by ward



*arrows show whether figure is up, down or the same as the previous Health England data.



7 days to 29 October	
Total	38
Cause: COVID-19	9 4



Map indicator

Adjusted 14-day rate per 100k population to 13 November 2021

150.01 - 300

300.01-450