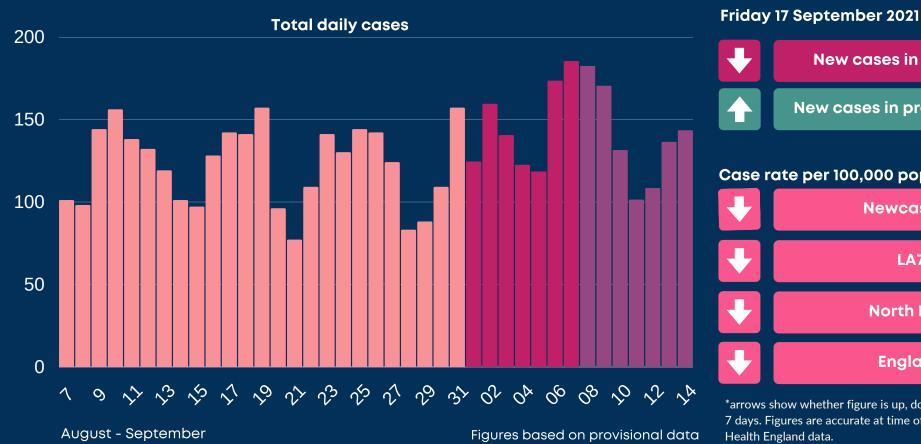


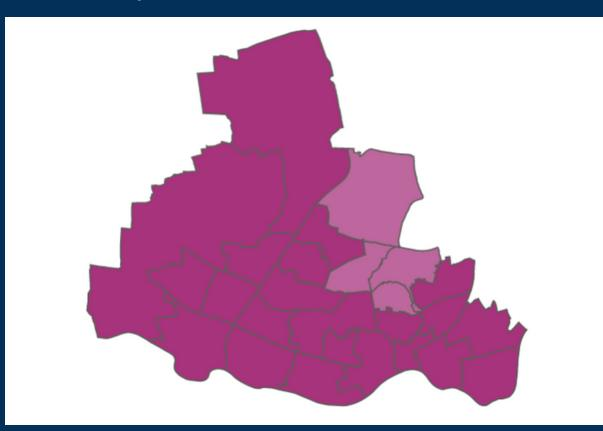
Newcastle COVID cases

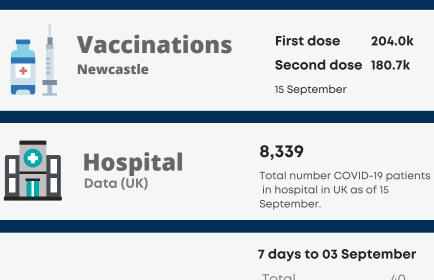


New cases in last 7 days 971 New cases in previous 7 days 1022 Case rate per 100,000 population Newcastle 321 LA7 335 336 **North East** 258 England

*arrows show whether figure is up, down or the same as the previous 7 days. Figures are accurate at time of publishing and based on national Public Health England data.

Case rate by ward







Deaths Newcastle residents

7 days to 03 September

Total	40
Cause: COVID-19	2

7 days to 27 August			
Total	66		
Cause: COVID-19	2		



Map indicator Adjusted 14-day rate per 100k population to 14 September 2021

100.01 - 150

150.01 - 300