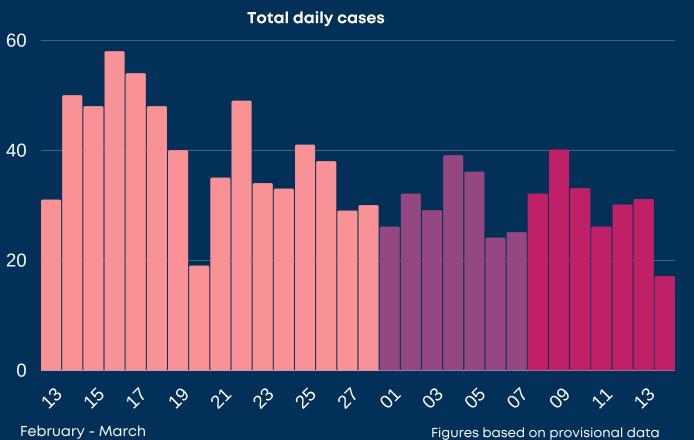


Newcastle COVID cases



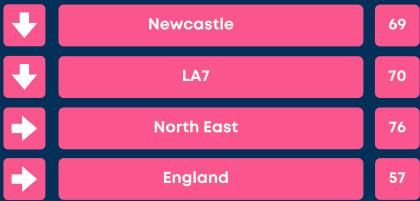
Wednesday 17 March 2021



Case rate per 100,000 population

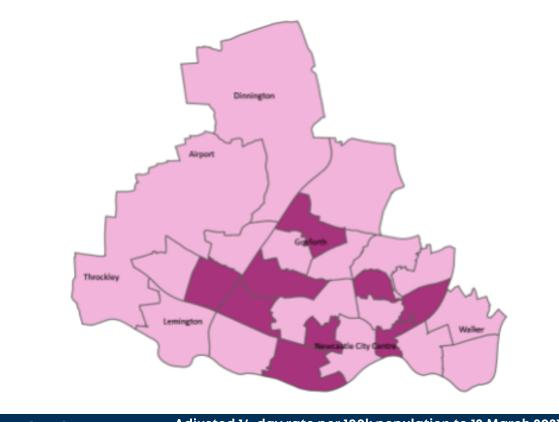
Vaccinations

North East and Yorks total



*arrows show whether figure is up, down or the same as the previous 7 days. Figures are accurate at time of publishing and based on national Public Health England data.

Case rate by ward



Map indicator 0-50 50.01 -100

Adjusted 14-day rate per 100k population to 12 March 2021

Hospital Data (ŪK) Deaths Newcastle residents

15 March

7,281

Total number COVID-19 patients in hospital in UK as of 14 March

3.27m

7 days to 05 Mar

First dose

| Total | 49 |
|-----------------|----|
| Cause: COVID-19 | 2 |

| 7 days to 26 Feb | |
|------------------|----|
| Total | 59 |
| Cause: COVID-19 | 9 |

