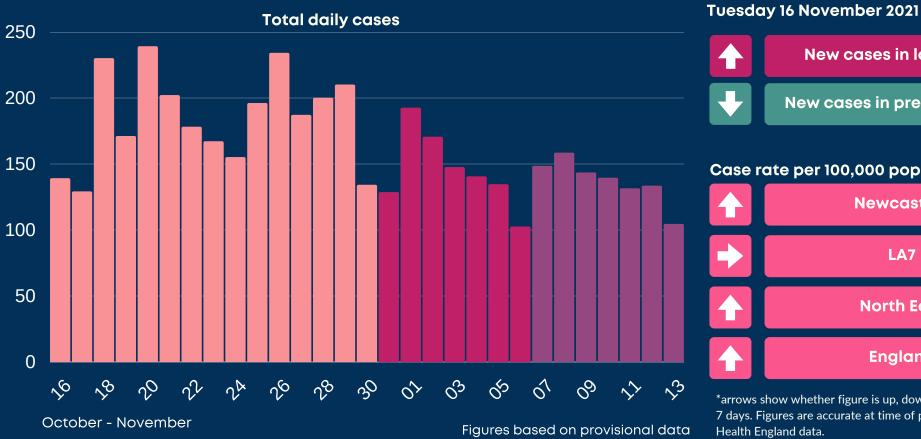
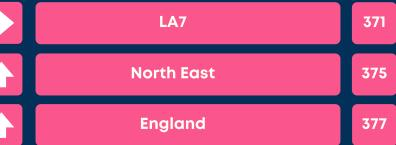


Newcastle COVID cases

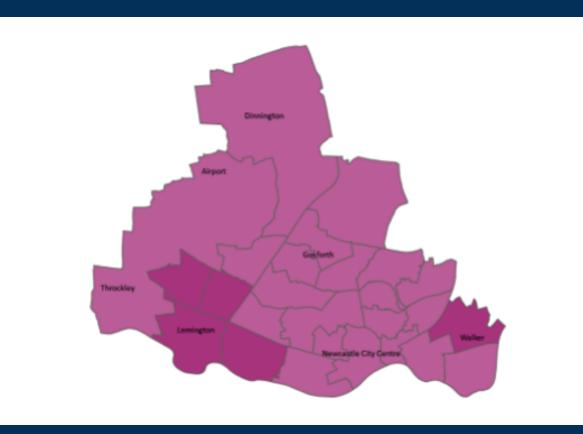






*arrows show whether figure is up, down or the same as the previous 7 days. Figures are accurate at time of publishing and based on national Public Health England data.

Case rate by ward



Vaccinations First dose 214.9k Second dose 192.9k Newcastle 14 November



Deaths Newcastle residents

Hospital

Data (ŪK)

8,678

Total number COVID-19 patients in hospital in UK as of 11 November

7 days to 29 October

Total	38
Cause: COVID-19	4

7 days to 22 October			
Total	45		
Cause: COVID-19	94		



Map indicator Adjusted 14-day rate per 100k population to 13 November 2021

150.01 - 300

300.01-450