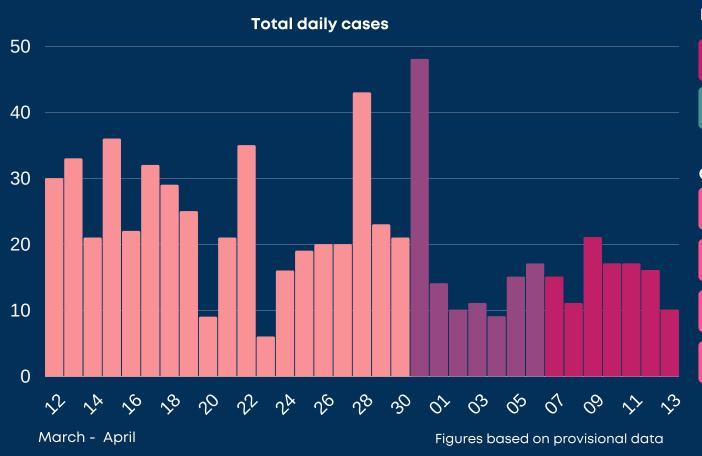


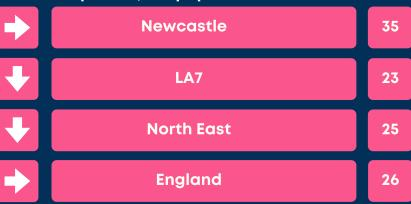
Newcastle COVID cases



Friday 16 April 2021 New cases in last 7 days

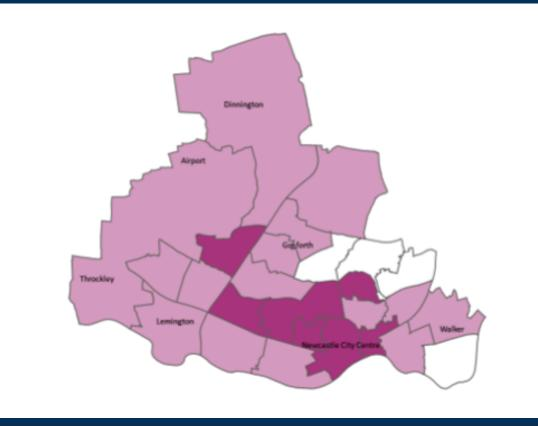
New cases in previous 7 days

Case rate per 100,000 population



*arrows show whether figure is up, down or the same as the previous 7 days. Figures are accurate at time of publishing and based on national Public Health England data.

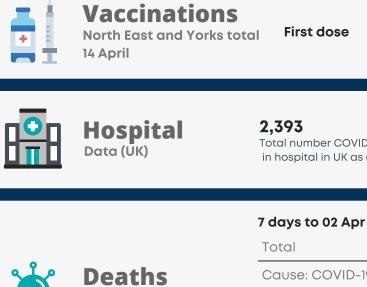
Case rate by ward



Map indicator

Data suppressed due to low numbers

Adjusted 14-day rate per 100k population to 12 April 2021



	De
	New
• •	

castle residents

Total number COVID-19 patients in hospital in UK as of 13 April.

4.31m

107

124



Total	31
Cause: COVID-19	0

7 days to 26 Mar	
Total	35
Cause: COVID-19	3



5.01-50

50.01 -100