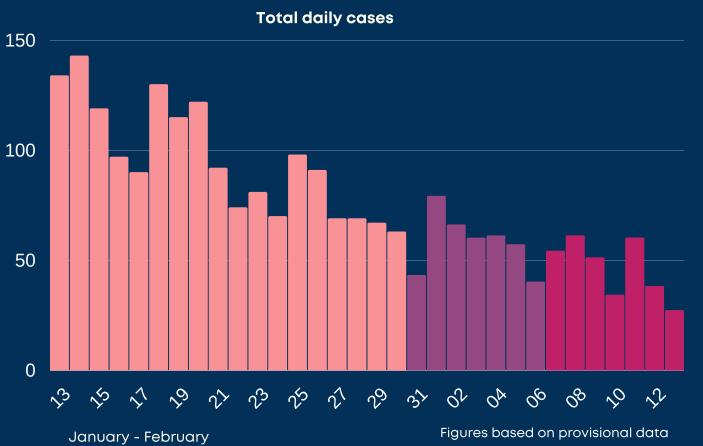


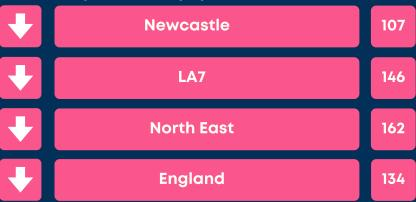
Newcastle COVID cases



Tuesday 16 February 2021

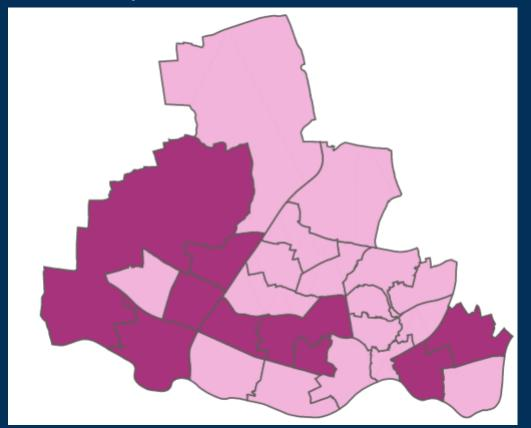


Case rate per 100,000 population



*arrows show whether figure is up, down or the same as the previous 7 days. Figures are accurate at time of publishing and based on national Public Health England data.

Case rate by ward



Map indicator 0-150 150-300

Adjusted 14-day rate per 100k population to 12 February 2021





Deaths Newcastle residents

nnosp	itu in	UK US	01	nun	ге

2.02m

Total	64
Cause: COVID-19	24

7 days to 29 Jan

7 days to 22 Jan						
Total	66					
Cause: COVID-19	18					

