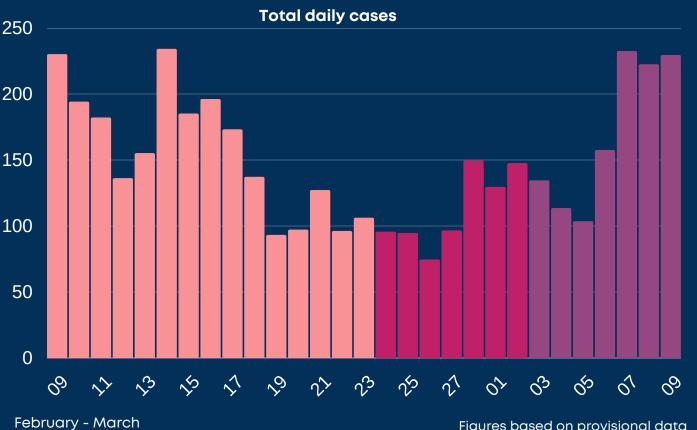


Newcastle COVID cases

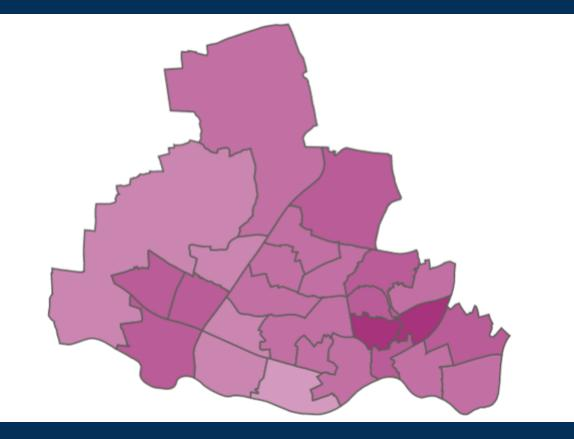


Monday 14 March 2022



*arrows show whether figure is up, down or the same as the previous day. Figures are accurate at time of publishing and based on national Public Health England data.

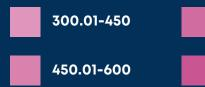
Case rate by ward





Adjusted 14-day rate per 100k population to 7 March 2022

1050.01-1200





750.01-900

Figures based on provisional data

First dose 223.4k Vaccinations Second dose 206.6k Newcastle **Booster or** 154.1k 10 March third dose 11,944 Hospital Total number COVID-19 patients Data (ŪK) in hospital in UK as of 10 March 7 days to 25 February Total 28 Deaths Cause: COVID-19 0 Newcastle residents

7 days to 18 February	
Total	41
Cause: COVID-19	3

