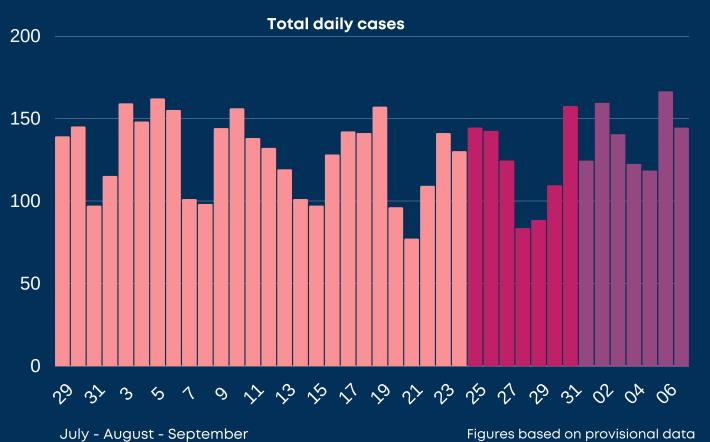


Newcastle COVID cases

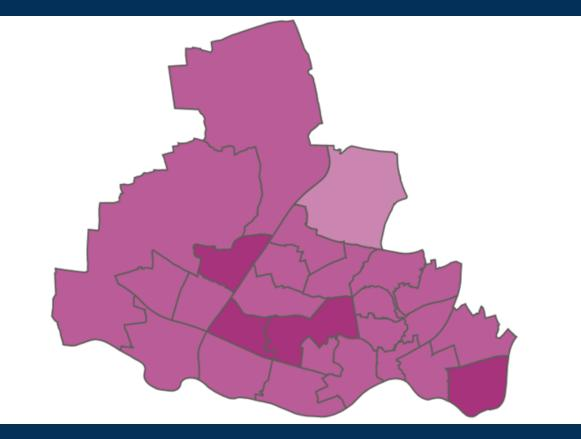


Friday 10 September 2021



*arrows show whether figure is up, down or the same as the previous 7 days. Figures are accurate at time of publishing and based on national Public Health England data.

Case rate by ward

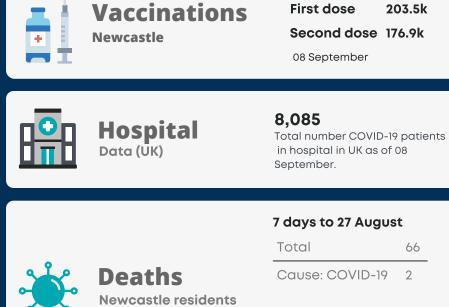


Map indicator

10.01 - 150 150.01 - 300



Adjusted 14-day rate per 100k population to 07 September 2021



7 days to 20 August	
Total	47
Cause: COVID-19	3

