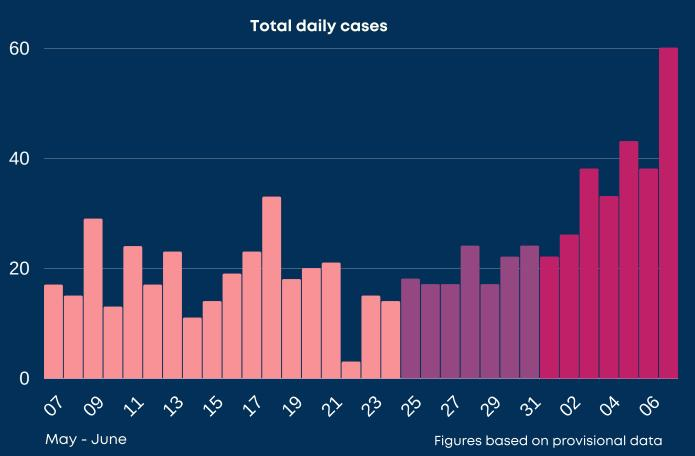


Newcastle COVID cases

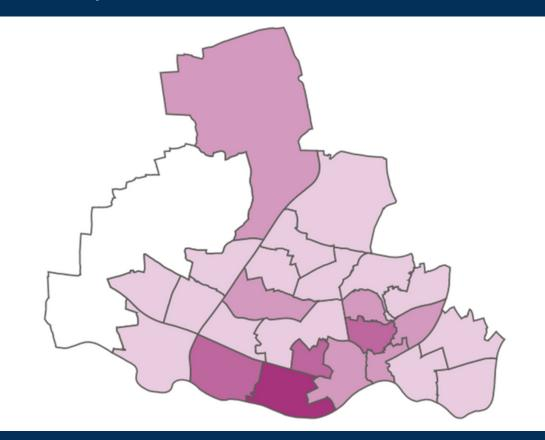


Thursday 10 June 2021



*arrows show whether figure is up, down or the same as the previous 7 days. Figures are accurate at time of publishing and based on national Public Health England data.

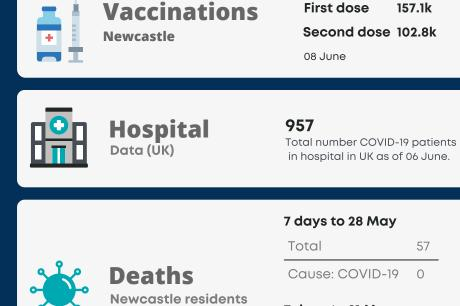
Case rate by ward



Map indicator

Adjusted 14-day rate per 100k population to 07 June 2021

150.01 - 300



 Total
 43

 Cause: COVID-19
 1



Data suppressed due to low numbers

50.01 - 100 100.01 - 150

5.01-50