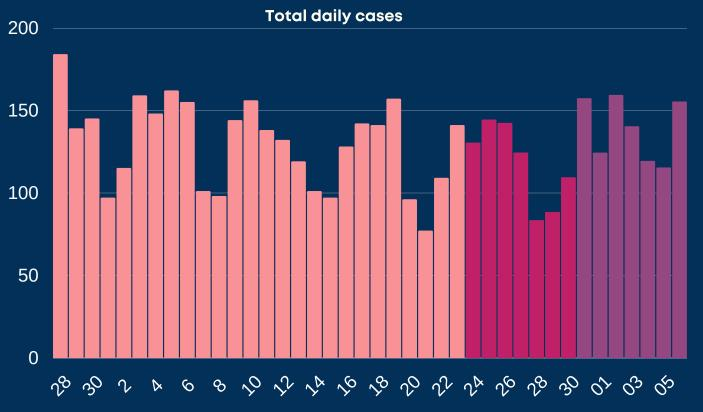


Newcastle COVID cases



Figures based on provisional data

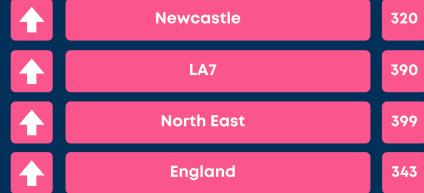
Thursday 9 September 2021



Case rate per 100,000 population

Vaccinations

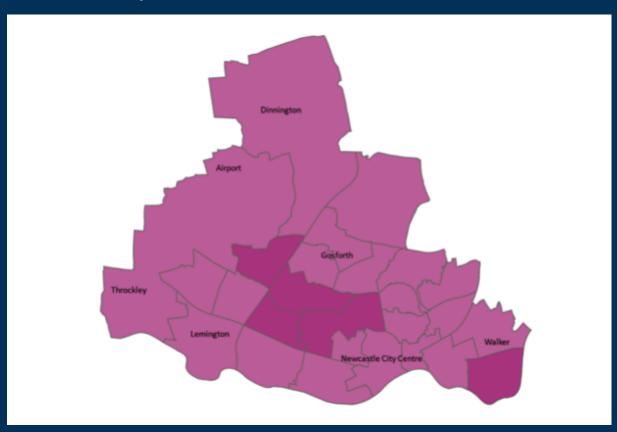
Newcastle



*arrows show whether figure is up, down or the same as the previous 7 days. Figures are accurate at time of publishing and based on national Public Health England data.

Case rate by ward

July - August - September



Total number COVID-19 patients in hospital in UK as of 07 September.

7 days to 27 August

Total 66

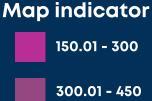
Cause: COVID-19 2

7 days to 20 August

Total 47

Cause: COVID-19 3

Adjusted 14-day rate per 100k population to 06 September 2021





203.4k

First dose

07 September

7.907

Second dose 176.3k