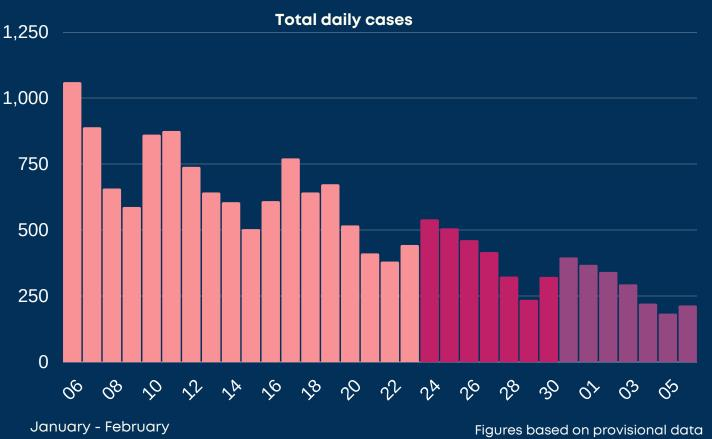


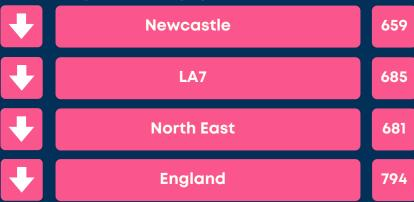
# Newcastle COVID cases



#### Wednesday 9 February 2022



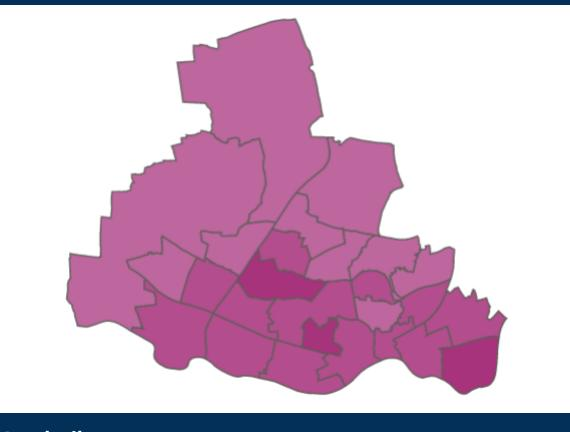
#### Case rate per 100,000 population



\*arrows show whether figure is up, down or the same as the previous day. Figures are accurate at time of publishing and based on national Public Health England data.

### January - February

## Case rate by ward



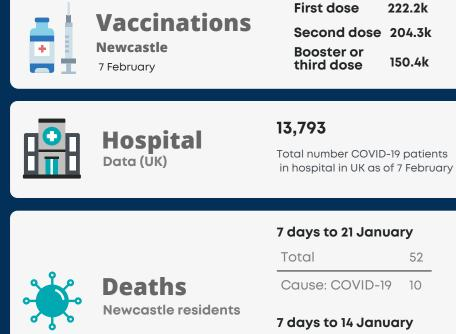
**Map indicator** 

Adjusted 14-day rate per 100k population to 5 February 2022

450.01-600

600.01-750

750.01-900



Total 45 Cause: COVID-19 6

