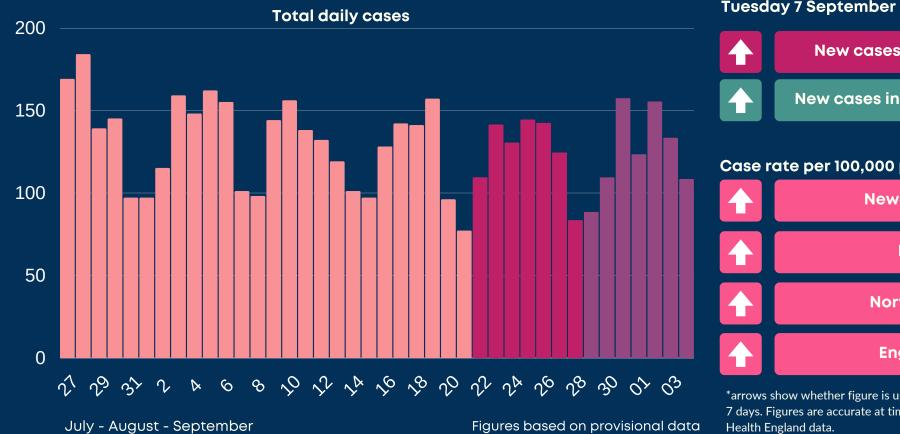


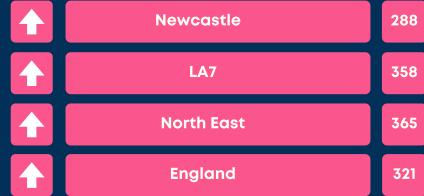
Newcastle COVID cases



Tuesday 7 September 2021

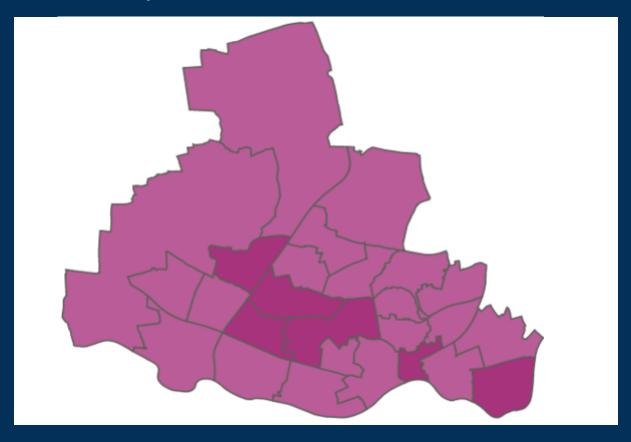


Case rate per 100,000 population



*arrows show whether figure is up, down or the same as the previous 7 days. Figures are accurate at time of publishing and based on national Public Health England data.

Case rate by ward



203.2k **Vaccinations** First dose Second dose 175.3k Newcastle 05 September 7.606 Hospital Total number COVID-19 patients Data (ŪK) in hospital in UK as of 03 September. 7 days to 20 August Deaths Cause: COVID-19 3 Newcastle residents 7 days to 13 August Cause: COVID-19 3

Map indicator

Adjusted 14-day rate per 100k population to 03 September 2021

