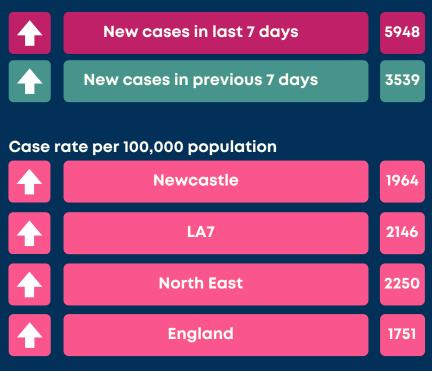
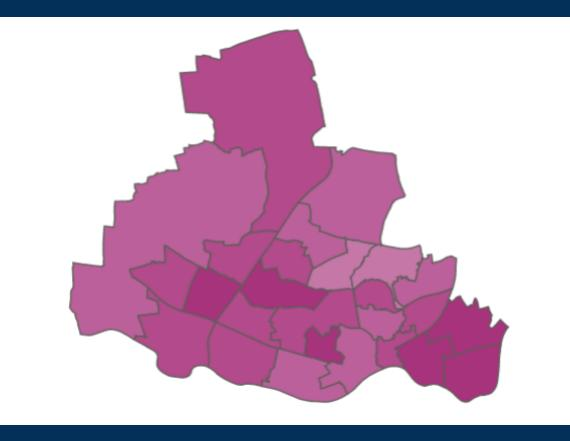


## Friday 7 January 2022



\*arrows show whether figure is up, down or the same as the previous 7 days. Figures are accurate at time of publishing and based on national Public Health England data.

## Case rate by ward



## Map indicator

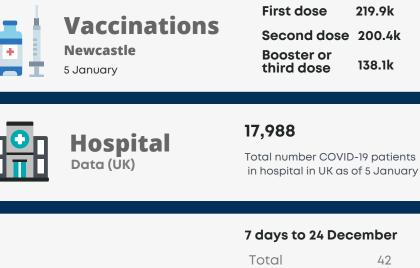
Adjusted 14-day rate per 100k population to 3 January 2022

450.01-600

750.01-900

900.01-1050

Figures based on provisional data





## Deaths

Newcastle residents

in hospital in UK as of 5 January

Total	42
Cause: COVID-19	1

7 days to 10 December		
Total	45	
Cause: COVID-19	3	



600.01-750