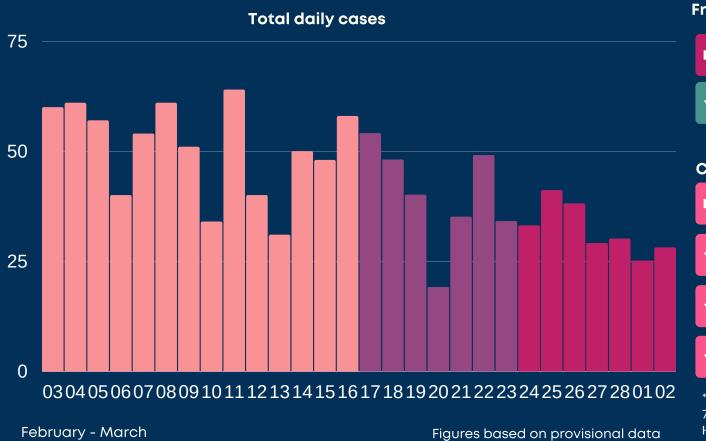


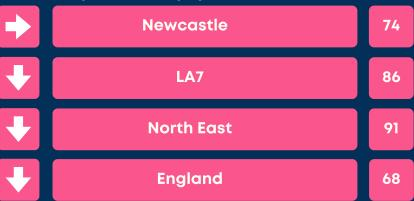
Newcastle COVID cases



Friday 5 March 2021

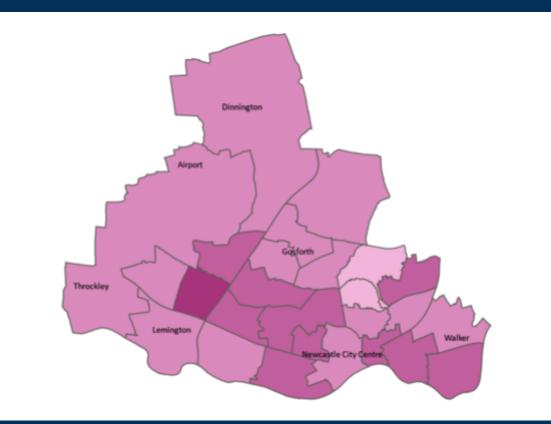


Case rate per 100,000 population



*arrows show whether figure is up, down or the same as the previous 7 days. Figures are accurate at time of publishing and based on national Public Health England data.

Case rate by ward



Map indicator

0-50

50-100 100-150 150-300 Adjusted 14-day rate per 100k population to 02 March 2021



Vaccinations North East and Yorks total F 03 March

First dose 2.74m



Hospital

12,136

Total number COVID-19 patients in hospital in UK as of 02 March



Deaths Newcastle residents
 7 days to 19 Feb

 Total
 56

 Cause: COVID-19
 7

Cause: COVID-19	/
7 days to 12 Feb	
Total	65
Cause: COVID-19	14

