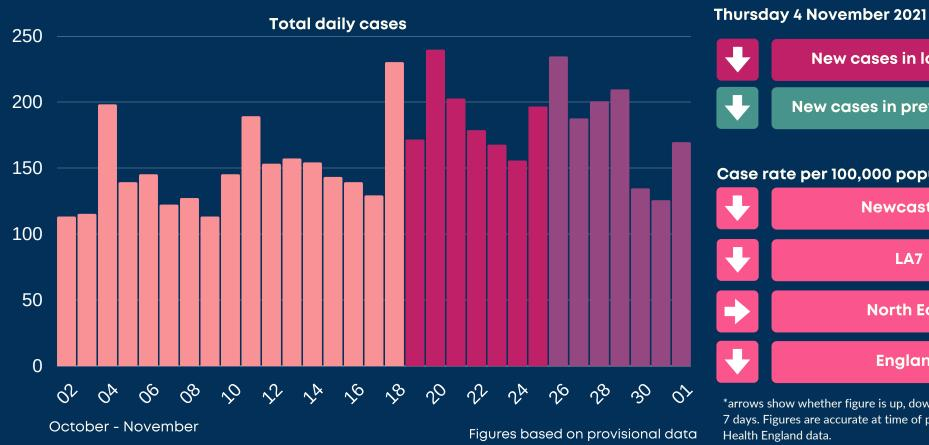


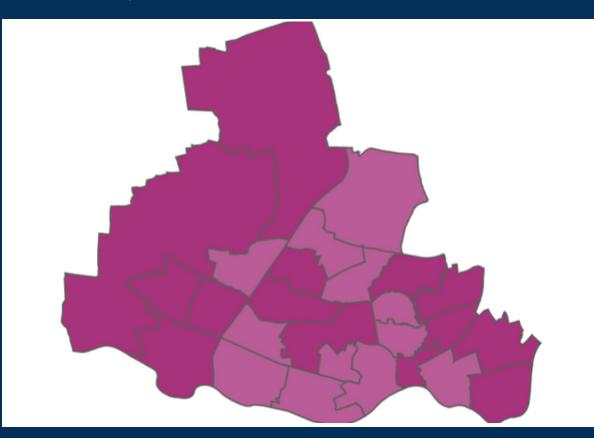
Newcastle COVID cases



1258 New cases in last 7 days New cases in previous 7 days 1311 Case rate per 100,000 population Newcastle 415 LA7 493 489 **North East** England 401

*arrows show whether figure is up, down or the same as the previous 7 days. Figures are accurate at time of publishing and based on national Public Health England data.

Case rate by ward



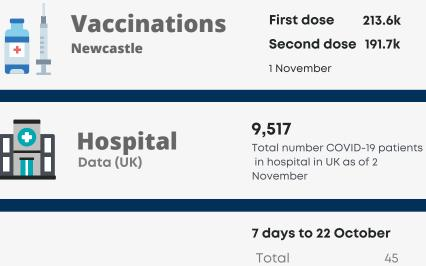
Map indicator

Adjusted 14-day rate per 100k population to 31 October 2021

100.01 - 150

150.01 - 300

300.01-450





Deaths Newcastle residents

| Total | 45 |
|-----------------|----|
| Cause: COVID-19 | 4 |

| 7 days to 15 October | | | |
|----------------------|-----------------|----|--|
| | Total | 37 | |
| | Cause: COVID-19 | 2 | |

