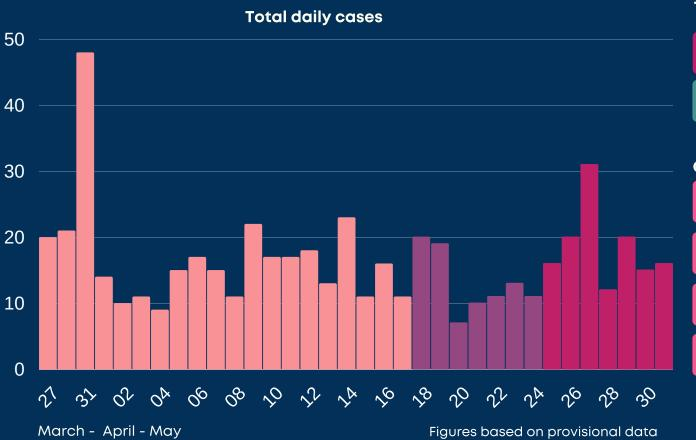


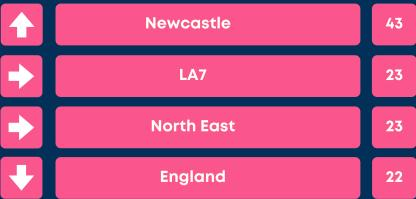
# Newcastle COVID cases



### Tuesday 04 May 2021

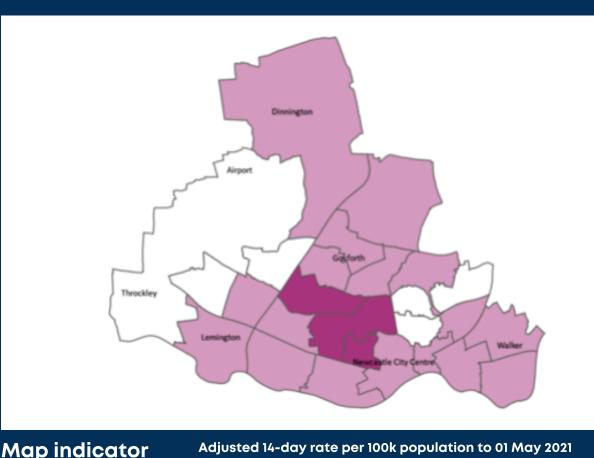


#### Case rate per 100,000 population



\*arrows show whether figure is up, down or the same as the previous 7 days. Figures are accurate at time of publishing and based on national Public Health England data.

## Case rate by ward



First dose 4.57m North East and Yorks total 02 May Second dose 2.09m 1,451 Hospital Total number COVID-19 patients Data (ŪK) in hospital in UK as of 29 April. 7 days to 16 Apr Total 49 Deaths Cause: COVID-19 1 Newcastle residents

Vaccinations

7 days to 09 Apr	
Total	39
Cause: COVID-19	1



Data suppressed due to low numbers

5.01-50

50.01 -100