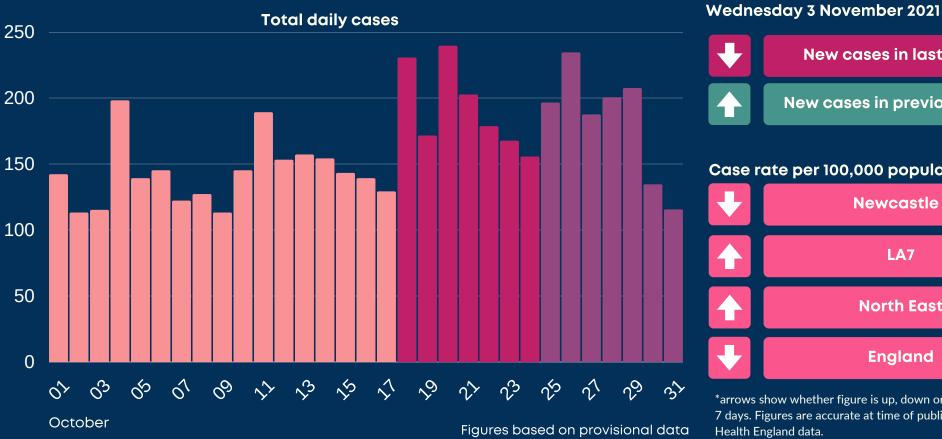


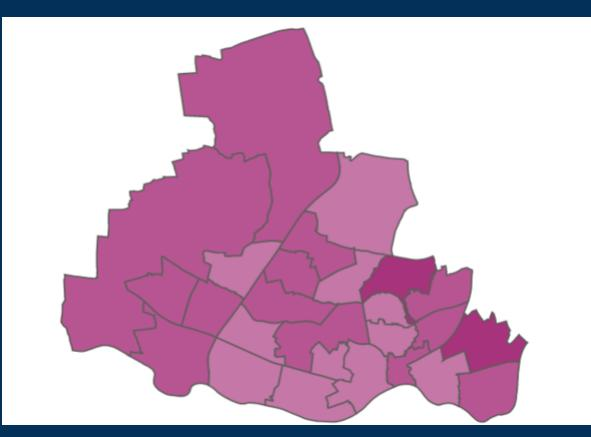
Newcastle COVID cases



New cases in last 7 days 1273 New cases in previous 7 days 1346 Case rate per 100,000 population Newcastle 420 LA7 495 488 **North East** 407 England

*arrows show whether figure is up, down or the same as the previous 7 days. Figures are accurate at time of publishing and based on national Public Health England data.

Case rate by ward



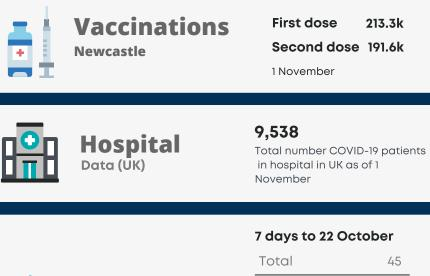
Map indicator

Adjusted 14-day rate per 100k population to 30 October 2021

100.01 - 150

150.01 - 300

300.01-450





Deaths Newcastle residents Cause: COVID-19 4

7 days to 15 October	
Total	37
Cause: COVID-19	2

