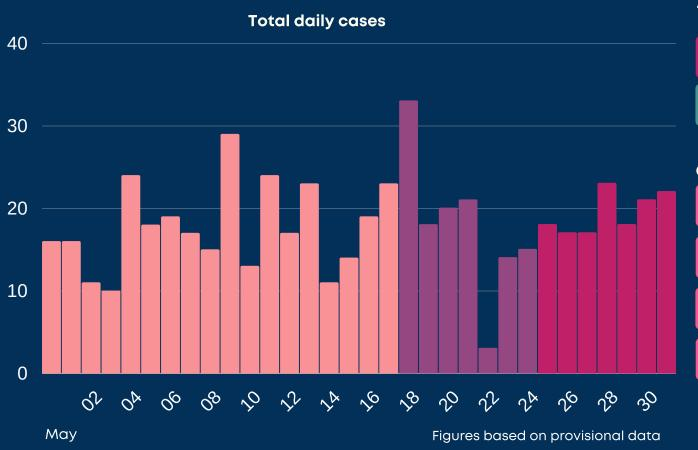


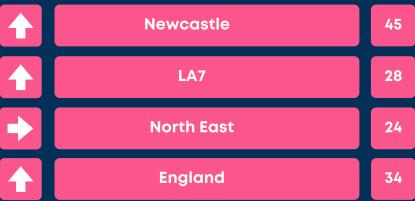
Newcastle COVID cases



Thursday 03 June 2021

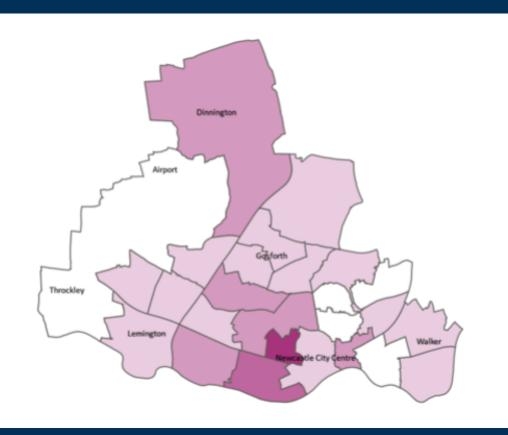


Case rate per 100,000 population



*arrows show whether figure is up, down or the same as the previous 7 days. Figures are accurate at time of publishing and based on national Public Health England data.

Case rate by ward





5.01-50

Adjusted 14-day rate per 100k population to 31 May 2021

Data suppressed due to low numbers

50.01 - 100

150.01 - 300



Vaccinations in First dose 151.5k Second dose 90.4k 01 June

923

Total number COVID-19 patients in hospital in UK as of 27 May.



Deaths Newcastle residents

7 days to 21 May Total 43

10001	40
Cause: COVID-19	1

7 days to 14 May			
Total	42		
Cause: COVID-19	1		



100.01 - 150