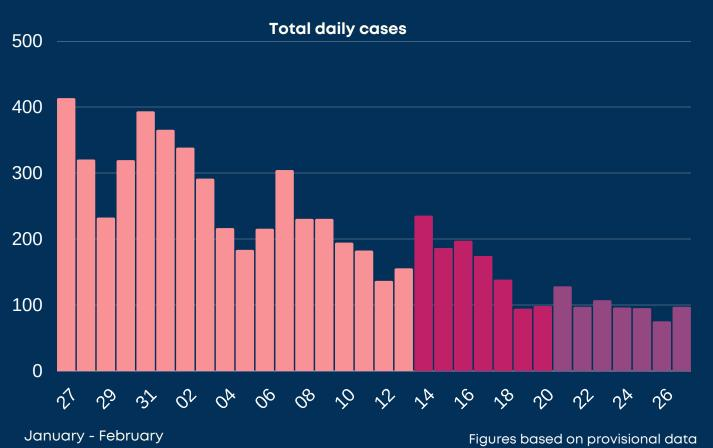


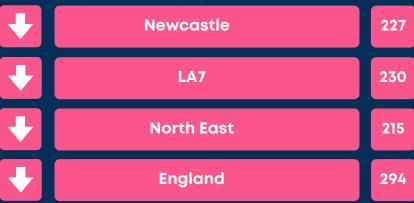
# Newcastle COVID cases



#### Wednesday 2 March 2022

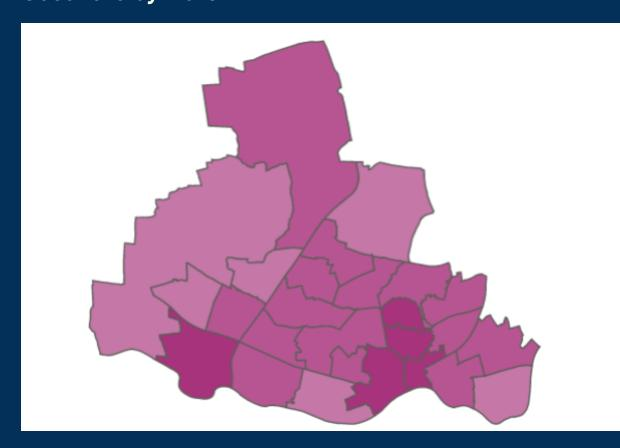


#### Case rate per 100,000 population



\*arrows show whether figure is up, down or the same as the previous day. Figures are accurate at time of publishing and based on national Public Health England data.

## Case rate by ward





7 days to 11 February	
Total	51
Cause: COVID-19	8

First dose

223.1k



### Map indicator

Adjusted 14-day rate per 100k population to 26 February 2022

150.01-300

300.01-450

450.01-600