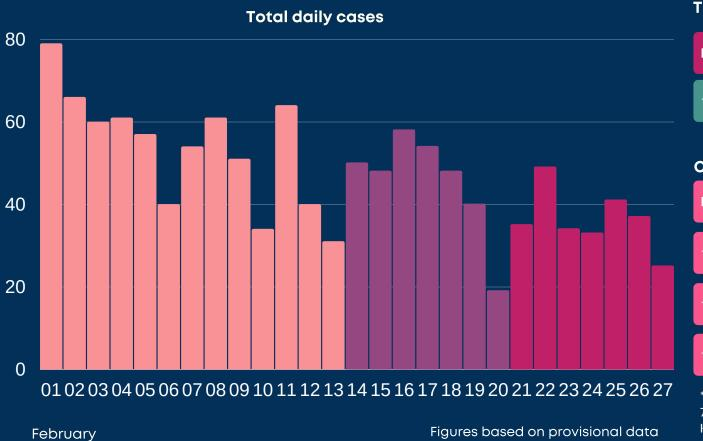


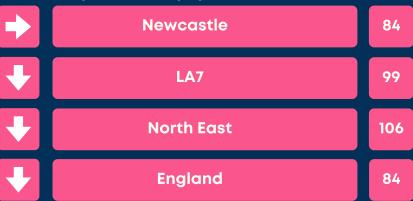
## Newcastle COVID cases



Tuesday 2 March 2021

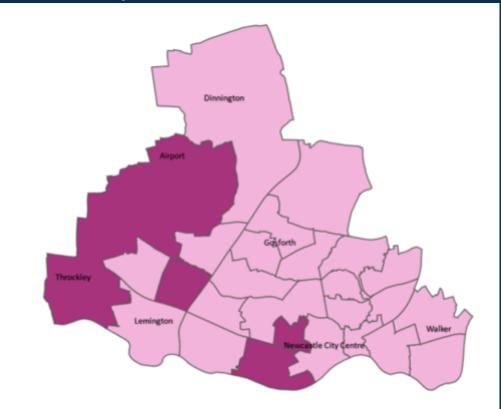


## Case rate per 100,000 population



\*arrows show whether figure is up, down or the same as the previous 7 days. Figures are accurate at time of publishing and based on national Public Health England data.

## Case rate by ward



28 February Hospital Data (UK)

Vaccinations

North East and Yorks total

14,808

First dose

Total number COVID-19 patients in hospital in UK as of 25 Feb

2.66m



**Deaths** Newcastle residents

## 7 days to 12 Feb

Total	65
Cause: COVID-19	14

7 days to 05 Feb	
Total	59
Cause: COVID-19	14

Map indicator 0-150 150-300

Adjusted 14-day rate per 100k population to 25 February 2021

